

USINESS, CONSUMER SERVICES AND HOUSING AGENCY • GAVIN NEWSOM, GOVERNOR

Board of Vocational Nursing and Psychiatric Technicians 2535 Capitol Oaks. Drive Suite 205, Sacramento, CA 95833-2945 P (916) 263-7800 | F (916) 263-7855 | www.bvnpt.ca.gov



| DATE | November 7, 2023 |
|---------|---|
| то | Board Members |
| FROM | Beth DeYoung MPH, RN Supervising Nursing Education Consultant (SNEC) |
| SUBJECT | Education Division Report |

Staff Updates

We currently have no vacant positions within the Education Division.

Site Visits

The Nursing Education Consultants (NEC's) have continued conducting onsite program visits, mostly related to the continued approval process. During the period of July 1, 2023, to September 30, 2023, the NEC's conducted 10 onsite program visits.

Initial Approval of New School or Program

Since holding the Public Stakeholder Meeting and three online training sessions from October through November 2022, to present the new vocational nursing (VN) and psychiatric technician (PT) regulations for the program application process for a new school or program, 23 proposed programs have submitted a Letter of Intent for Initial Approval of New School or Program. All 23 proposed programs are vocational nursing programs, 19 are private programs and four are community colleges. Three of the 23 proposed programs have been approved to start a vocational nursing program. Eleven of the 23 proposed programs who submitted a complete Letter of Intent without deficiencies have been assigned to an NEC and working toward program approval. One assigned program was removed from the proposed program list after a 90-day inactive period. The remaining eight proposed programs have not submitted all required documentation with the Letter of Intent.

Amendments to the Education Division Statistical Data Summary

You may note corrected data within the Education Division Statistical Data Summary for the prior quarter for April and May 2023. Additional data had been found and those areas have been amended. In April 2023, it was reported that one IVBWCE provider was approved. The correct number is 13 IVBWCE providers approved. In May 2023, it was reported that 12 IVBWCE providers were approved. The correct number is 15 IVBWCE providers approved.

Education Division Projects

The Education Division continues to collaborate on projects such as updating forms to comply with regulations and fees, reviewing Article 5 for both VN and PT for recommendations for regulatory revisions and the creation of a dashboard on the BVNPT website to relay analytics to prospective students and the public. The Education tab on the BVNPT's website continues to be reviewed for necessary updates, including pages for the PT Fact Sheet, post-licensure certification, and continuing education and providers to facilitate public access and to help reduce the number of calls to our division.

On September 29, 2023, an email was sent to all program directors requesting their participation with responding to the question, "Is the demand for admission at your program rising, decreasing, or staying the same?"

Of the 164 VN and PT programs who responded:

- > 96 or 58.5% stated demand is rising.
- > 13 or 8% stated demand is decreasing.
- > 55 or 33.5% stated demand is staying the same.

Below, the 164 responses were separated by VN and PT programs.

Of the 153 VN programs who responded:

- > 92 or 60% stated demand is rising.
- ➢ 8 or 5% stated demand is decreasing.
- > 53 or 35% stated demand is staying the same.

Of the 11 PT programs who responded:

- ➤ 4 or 36% stated demand is rising.
- ➢ 5 or 46% stated demand is decreasing.
- > 2 or 18% stated demand is staying the same.

Education Division Events

On September 19, a meeting was held with the SNEC, requested by the Program Coordinator of UCSF Leadership Institute and the President and CEO of HealthImpact to discuss possible pathways for Psychiatric Technicians. With the increase of mental health issues and substance abuse in California, they are looking to find ways to fill vacant community health positions and wanted to learn more about the PTs and how they could possibly fill the need.

On September 29, 2023, the Education Division attended the California VN Director conference.

On October 19 and November 9, 2023, the Education Division offered two online training sessions on how to complete the required instructional plan form for current and proposed programs. This form is required during the proposed program process and the continued program approval process. Additional information regarding meeting the regulatory requirements for curriculum was also presented.

On October 20, 2023, the SNEC and three NECs presented at the Annual California Association of PT Educators. The team presented information on the Program Site Visit.



Education Division Statistical Data

January 1, 2019 through September 30, 2023

Executive Summary

Approved Active Programs – VN

| Approved A | ctive Prog | grams – PT |
|------------|------------|------------|
|------------|------------|------------|

| Month | Total 2023 | Total 2022 | Total 2022 Total 2021 Total 20 | | Total 2019 |
|-------|------------|------------|------------------------------------|-----|------------|
| Jan | 146 | 134 | 123 | 128 | 131 |
| Feb | 146 | 134 | 124 | 128 | 126 |
| Mar | 146 | 135 | 126 | 130 | 127 |
| Apr | 149 | 136 | 126 | 129 | 126 |
| May | 150 | 138 | 129 | 129 | 127 |
| June | 150 | 139 | 131 | 125 | 120 |
| Jul | 151 | 139 | 131 | 124 | 130 |
| Aug | 150 | 139 | 132 | 122 | 129 |
| Sep | 150 | 139 | 132 | 125 | 129 |
| Oct | | 139 | 132 | 123 | 129 |
| Nov | | 140 | 133 | 123 | 130 |
| Dec | | 143 | 134 | 123 | 129 |

| Month | Total 2023 | Total 2022 | Total 2021 | Total 2020 | Total 2019 |
|-------|------------|------------|------------|------------|------------|
| Jan | 11 | 11 | 12 | 13 | 13 |
| Feb | 11 | 11 | 12 | 13 | 13 |
| Mar | 11 | 11 | 12 | 13 | 13 |
| Apr | 11 | 11 | 12 | 13 | 14 |
| May | 11 | 11 | 12 | 14 | 12 |
| June | 11 | 11 | 12 | 12 | 12 |
| Jul | 10 | 11 | 12 | 12 | 13 |
| Aug | 10 | 11 | 11 | 12 | 13 |
| Sep | 10 | 11 | 11 | 12 | 13 |
| Oct | | 11 | 11 | 12 | 13 |
| Nov | | 11 | 11 | 12 | 13 |
| Dec | | 11 | 11 | 12 | 13 |

Provisionally Approved Active Programs – VN

| Month | Total 2023 | Total 2022 | Total 2021 | Total 2020 | Total 2019 |
|-------|------------|------------|------------|------------|------------|
| Jan | 5 | 9 | 14 | 11 | 10 |
| Feb | 5 | 9 | 14 | 10 | 13 |
| Mar | 5 | 7 | 12 | 10 | 13 |
| Apr | 4 | 7 | 12 | 13 | 13 |
| May | 4 | 6 | 11 | 13 | 9 |
| June | 4 | 5 | 9 | 12 | 7 |
| Jul | 4 | 5 | 9 | 12 | 8 |
| Aug | 4 | 5 | 9 | 14 | 9 |
| Sep | 4 | 5 | 9 | 14 | 16 |
| Oct | | 5 | 9 | 13 | 9 |
| Nov | | 5 | 9 | 14 | 9 |
| Dec | | 5 | 9 | 14 | 11 |

Provisionally Approved Active Programs – PT

| Month | Total 2023 | Total 2022 | Total 2021 | Total 2020 | Total 2019 |
|-------|------------|------------|------------|------------|------------|
| Jan | 1 | 1 | 1 | 1 | 1 |
| Feb | 1 | 1 | 1 | 1 | 1 |
| Mar | 1 | 1 | 1 | 1 | 1 |
| Apr | 1 | 1 | 1 | 2 | 1 |
| May | 1 | 1 | 1 | 2 | 1 |
| June | 1 | 1 | 1 | 1 | 1 |
| Jul | 1 | 1 | 1 | 1 | 1 |
| Aug | 1 | 1 | 2 | 1 | 1 |
| Sep | 1 | 1 | 2 | 1 | 1 |
| Oct | | 1 | 2 | 1 | 1 |
| Nov | | 1 | 2 | 1 | 1 |
| Dec | | 1 | 2 | 1 | 1 |

Assigned Proposed Programs – VN

| Month | Total 2023 | Total 2022 | Total 2021 | Total 2020 | Total 2019 |
|-------|------------|------------|------------|------------|------------|
| Jan | 10 | 10 | 10 | 20 | 11 |
| Feb | 14 | 10 | 9 | 19 | 11 |
| Mar | 12 | 18 | 9 | 17 | 10 |
| Apr | 11 | 18 | 9 | 16 | 13 |
| May | 11 | 14 | 18 | 16 | 13 |
| June | 12 | 14 | 18 | 16 | 20 |
| Jul | 11 | 13 | 17 | 16 | 22 |
| Aug | 12 | 12 | 16 | 14 | 21 |
| Sep | 11 | 12 | 15 | 17 | 21 |
| Oct | | 12 | 15 | 14 | 22 |
| Nov | | 11 | 13 | 13 | 21 |
| Dec | | 10 | 11 | 13 | 20 |

Assigned Proposed Programs – PT

| Month | Total 2023 | Total 2022 | Total 2021 | Total 2020 | Total 2019 |
|-------|------------|------------|------------|------------|------------|
| Jan | 0 | 0 | 0 | 1 | 0 |
| Feb | 0 | 0 | 0 | 0 | 0 |
| Mar | 0 | 0 | 0 | 0 | 0 |
| Apr | 0 | 0 | 0 | 0 | 0 |
| May | 0 | 0 | 0 | 0 | 0 |
| June | 0 | 0 | 0 | 0 | 0 |
| Jul | 0 | 0 | 0 | 0 | 2 |
| Aug | 0 | 0 | 0 | 0 | 1 |
| Sep | 0 | 0 | 0 | 2 | 1 |
| Oct | | 0 | 0 | 0 | 1 |
| Nov | | 0 | 0 | 0 | 1 |
| Dec | | 0 | 0 | 0 | 1 |

Unassigned Proposed Programs – VN

Month Tatal 2022 Tatal 2022 Tatal 2021 Tatal 2020 Tatal 2010

Unassigned Proposed Programs – PT

Agenth Tatal 2022 Tatal 2022 Total 2021 Tatal 2020 Total 2010

| Month | Total 2023 | Total 2022 | Total 2021 | l otal 2020 | l otal 2019 | Month | Total 2023 | Total 2022 | 1 otal 2021 | 1 otal 2020 | l otal 2019 |
|-------|------------|------------|------------|-------------|-------------|-------|------------|------------|-------------|-------------|-------------|
| Jan | 7 | 53 | 43 | 33 | 32 | Jan | 0 | 3 | 2 | 1 | 2 |
| Feb | 3 | 47 | 52 | 32 | 32 | Feb | 0 | 3 | 2 | 1 | 2 |
| Mar | 4 | 36 | 57 | 32 | 32 | Mar | 0 | 2 | 3 | 1 | 2 |
| Apr | 5 | 36 | 58 | 33 | 24 | Apr | 0 | 2 | 3 | 1 | 1 |
| May | 4 | 36 | 42 | 34 | 24 | May | 0 | 2 | 3 | 1 | 1 |
| June | 5 | 36 | 47 | 35 | 24 | June | 0 | 2 | 3 | 1 | 1 |
| Jul | 7 | 36 | 49 | 35 | 24 | Jul | 0 | 2 | 3 | 1 | 1 |
| Aug | 9 | 36 | 50 | 37 | 27 | Aug | 0 | 2 | 3 | 1 | 1 |
| Sep | 11 | 36 | 50 | 38 | 29 | Sep | 0 | 2 | 3 | 1 | 1 |
| Oct | | 1 | 51 | 41 | 31 | Oct | | 0 | 3 | 1 | 1 |
| Nov | | 4 | 53 | 41 | 33 | Nov | | 0 | 3 | 1 | 1 |
| Dec | | 4 | 53 | 41 | 33 | Dec | | 0 | 3 | 1 | 1 |

**These eight categories are captured on a monthly basis and do not accumulate into yearly totals.

Complaints Received Regarding Approved Programs

Change Requests from Programs (# of times reviewed)

| Month | Total 2023 | Total 2022 | Total 2021 | Total 2020 | Total 2019 |
|-------|------------|------------|------------|------------|------------|
| Jan | 12 | 8 | 10 | 5 | 7 |
| Feb | 8 | 1 | 16 | 8 | 10 |
| Mar | 4 | 5 | 10 | 7 | 8 |
| Apr | 7 | 10 | 5 | 2 | 9 |
| May | 4 | 9 | 3 | 16 | 7 |
| June | 7 | 12 | 7 | 1 | 5 |
| Jul | 14 | 16 | 2 | 10 | 3 |
| Aug | 9 | 9 | 3 | 10 | 5 |
| Sep | 14 | 13 | 8 | 7 | 6 |
| Oct | | 11 | 4 | 10 | 19 |
| Nov | | 8 | 11 | 12 | 16 |
| Dec | | 1 | 10 | 7 | 9 |
| Total | 79 | 103 | 89 | 95 | 104 |

| Month | Total 2023 | Total 2022 | Total 2021 | Total 2020 | Total 2019 |
|-------|------------|------------|------------------|------------|------------|
| Jan | 964 | 1,131 | 784 | 460 | 341 |
| Feb | 705 | 935 | 532 | 425 | 286 |
| Mar | 1,104 | 1,062 | 644 | 548 | 295 |
| Apr | 1,080 | 1,036 | 665 | 632 | 253 |
| May | 1,167 | 1,253 | 832 | 556 | 302 |
| June | 857 | 1,210 | 1,056 | 545 | 418 |
| Jul | 1,080 | 1,125 | 777 | 614 | 470 |
| Aug | 2,356 | 1,285 | 843 | 581 | 435 |
| Sep | 1,416 | 1,318 | 944 | 496 | 461 |
| Oct | | 1,252 | 721 | 610 | 453 |
| Nov | | 1,188 | 759 | 523 | 488 |
| Dec | | 865 | 779 | 610 | 426 |
| Total | 10,729 | 13,660 | 13,660 9,336 6,0 | | 4,628 |

Faculty Approval Applications (# of times reviewed)

| Month | Total 2023 | Total 2022 | Total 2021 | Total 2020 | Total 2019 |
|-------|------------|------------|------------|------------|------------|
| Jan | 421 | 321 | 219 | 196 | 174 |
| Feb | 313 | 292 | 218 | 197 | 123 |
| Mar | 469 | 394 | 309 | 119 | 160 |
| Apr | 415 | 367 | 306 | 88 | 203 |
| May | 349 | 315 | 260 | 100 | 196 |
| June | 373 | 390 | 230 | 202 | 155 |
| Jul | 450 | 299 | 349 | 287 | 232 |
| Aug | 409 | 371 | 386 | 247 | 218 |
| Sep | 427 | 440 | 285 | 242 | 183 |
| Oct | | 371 | 422 | 243 | 205 |
| Nov | | 414 | 289 | 227 | 184 |
| Dec | | 263 | 392 | 213 | 208 |
| Total | 3,626 | 4,237 | 3,665 | 2,361 | 2,241 |

Facility Approval Applications (# of times reviewed)

| Month | Total 2023 | Total 2022 | Total 2021 | Total 2020 | Total 2019 |
|-------|------------|------------|------------|------------|------------|
| Jan | 369 | 274 | 183 | 280 | 141 |
| Feb | 263 | 351 | 286 | 171 | 147 |
| Mar | 463 | 554 | 480 | 178 | 162 |
| Apr | 579 | 472 | 440 | 31 | 157 |
| May | 536 | 460 | 421 | 69 | 232 |
| June | 478 | 411 | 313 | 212 | 216 |
| Jul | 441 | 385 | 234 | 266 | 155 |
| Aug | 394 | 399 | 407 | 341 | 150 |
| Sep | 263 | 376 | 345 | 314 | 165 |
| Oct | | 490 | 329 | 333 | 190 |
| Nov | | 616 | 308 | 302 | 199 |
| Dec | | 511 | 250 | 250 | 208 |
| Total | 3,786 | 5,299 | 3,996 | 2,747 | 2,122 |

Reports for Executive Officer Review

| Dec Total | 121 | 2 176 | 1 118 | 11 156 | 10 162 |
|--------------|------------|------------|-----------------|------------------|------------------|
| Nov | | 24 | 18 | 6 | 11 |
| Oct | | 3 | 13 | 20 | 10 |
| Sep | 13 | 9 | 10 | 13 | 17 |
| Aug | 8 | 13 | 9 | 8 | 16 |
| Jul | 6 | 6 | 8 | 20 | 13 |
| June | 18 | 19 | 19 | 12 | 15 |
| May | 24 | 32 | 11 | 15 | 15 |
| Apr | 17 | 10 | 8 | 5 | 14 |
| Mar | 4 | 28 | 5 | 11 | 13 |
| Feb | 12 | 10 | 6 | 15 | 9 |
| Jan | 19 | 20 | 10 | 20 | 19 |
| Month | Total 2023 | Total 2022 | Total 2021 | Total 2020 | Total 2019 |

Reports for Board Meetings

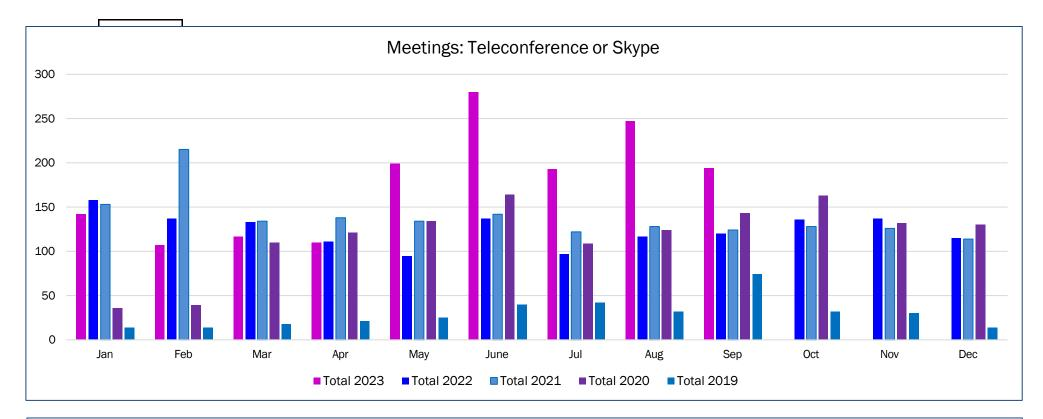
| Month | Total 2023 | Total 2022 | Total 2021 | Total 2020 | Total 2019 |
|-------|------------|------------|------------|------------|------------|
| Jan | 0 | 4 | 9 | 8 | 7 |
| Feb | 1 | 8 | 8 | 9 | 10 |
| Mar | 2 | 1 | 1 | 6 | 6 |
| Apr | 0 | 1 | 2 | 8 | 5 |
| May | 3 | 3 | 12 | 9 | 11 |
| June | 0 | 4 | 3 | 4 | 8 |
| Jul | 1 | 5 | 2 | 9 | 10 |
| Aug | 4 | 1 | 6 | 10 | 8 |
| Sep | 0 | 0 | 1 | 4 | 6 |
| Oct | | 0 | 1 | 8 | 6 |
| Nov | | 5 | 5 | 8 | 6 |
| Dec | | 0 | 1 | 8 | 5 |
| Total | 11 | 32 | 51 | 91 | 88 |

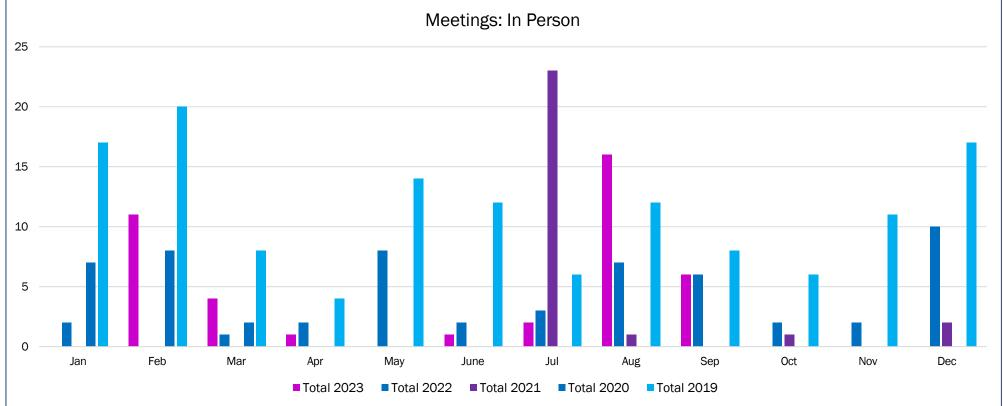
Inspections: Onsite

Inspections: Program Record Surveys completed

| Month | Total 2023 | Total 2022 | Total 2021 | Total 2020 | Total 2019 |
|-------|------------|------------|------------|------------|------------|
| Jan | 2 | 5 | 1 | 4 | 6 |
| Feb | 8 | 2 | 1 | 3 | 1 |
| Mar | 7 | 6 | 1 | 2 | 4 |
| Apr | 3 | 5 | 4 | 0 | 5 |
| May | 2 | 10 | 1 | 0 | 4 |
| June | 3 | 5 | 3 | 0 | 3 |
| Jul | 4 | 6 | 7 | 1 | 4 |
| Aug | 6 | 6 | 11 | 1 | 4 |
| Sep | 6 | 6 | 5 | 1 | 3 |
| Oct | | 5 | 3 | 0 | 4 |
| Nov | | 0 | 1 | 0 | 3 |
| Dec | | 3 | 5 | 0 | 4 |
| Total | 41 | 59 | 43 | 12 | 45 |

| Month | Total 2023 | Total 2022 | Total 2021 | Total 2020 | Total 2019 |
|-------|------------|------------|------------|------------|------------|
| Jan | 2 | 4 | 7 | 11 | 7 |
| Feb | 4 | 1 | 5 | 3 | 3 |
| Mar | 6 | 8 | 5 | 7 | 3 |
| Apr | 4 | 6 | 5 | 7 | 5 |
| May | 1 | 6 | 2 | 1 | 6 |
| June | 3 | 6 | 2 | 1 | 6 |
| Jul | 5 | 2 | 7 | 5 | 3 |
| Aug | 2 | 5 | 10 | 3 | 1 |
| Sep | 2 | 2 | 5 | 1 | 8 |
| Oct | | 5 | 9 | 3 | 6 |
| Nov | | 5 | 3 | 3 | 9 |
| Dec | | 2 | 0 | 7 | 2 |
| Total | 29 | 52 | 60 | 52 | 59 |





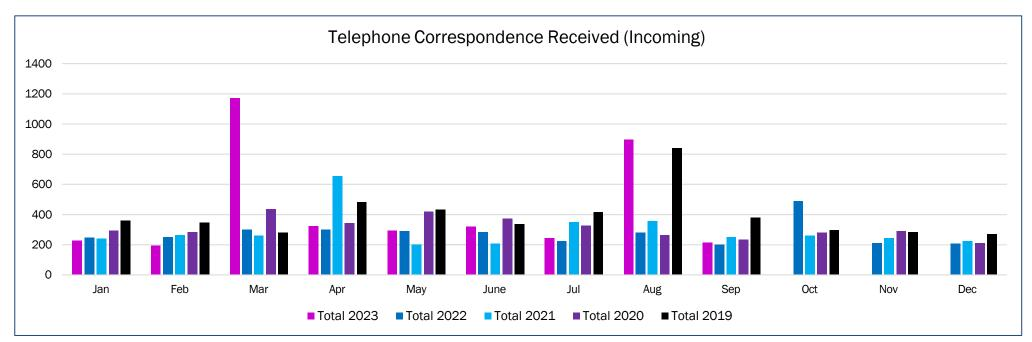
Written Correspondence Received (Incoming)

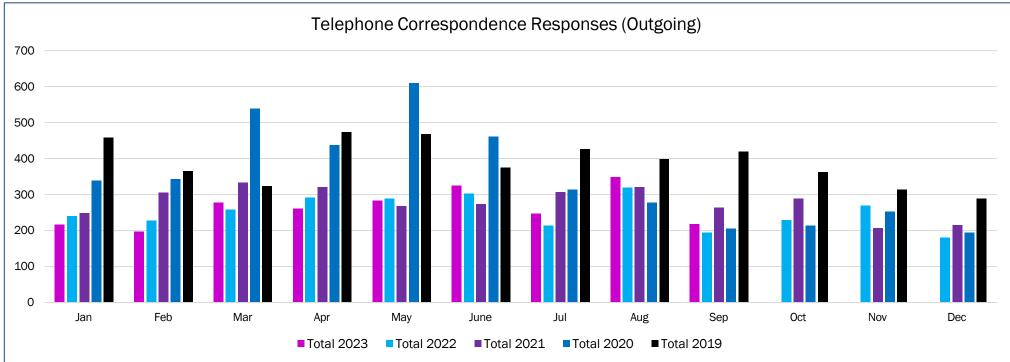
Total 2020 Total 2019 Month Total 2023 Total 2022 Total 2021 1,407 3,200 3,738 3,655 2,729 Jan 1,746 3,863 4,393 2,593 1,338 Feb 3,287 4,017 3,737 3,717 989 Mar 3,275 3,381 3,426 3,328 1,129 Apr May 4,939 3,705 3,334 3,322 1,353 4,000 3,904 3,545 2,588 1,496 June 3,676 2,824 3,252 2,518 2,015 Jul Aug 5,148 3,264 3,302 2,688 1,918

Written Correspondence Responses (Outgoing)

| Month | Total 2023 | Total 2022 | Total 2021 | Total 2020 | Total 2019 |
|-------|------------|------------|------------|------------|------------|
| Jan | 2,328 | 2,955 | 3,065 | 1,957 | 930 |
| Feb | 1,598 | 3,188 | 3,565 | 1,952 | 1,018 |
| Mar | 4,062 | 2,927 | 2,998 | 2,942 | 857 |
| Apr | 4,119 | 2,790 | 2,141 | 2,864 | 1,015 |
| May | 3,631 | 2,902 | 2,557 | 2,556 | 1,272 |
| June | 3,053 | 3,227 | 2,835 | 2,262 | 1,299 |
| Jul | 2,292 | 2,047 | 2,696 | 2,708 | 1,754 |
| Aug | 2,525 | 2,584 | 2,740 | 2,365 | 1,135 |
| Sep | 3,191 | 2,784 | 2,598 | 2,374 | 2,048 |
| Oct | | 2,008 | 2,870 | 2,602 | 1,823 |
| Nov | | 2,420 | 2,681 | 2,368 | 1,641 |
| Dec | | 1,638 | 2,505 | 2,282 | 1,487 |
| Total | 26,799 | 31,470 | 33,251 | 29,232 | 16,279 |

| Total | 34,404 | 40,009 | 42,736 | 34,303 | 19,517 |
|-------|--------|--------|--------|--------|--------|
| Dec | | 2,470 | 3,298 | 2,741 | 1,684 |
| Nov | | 2,985 | 3,489 | 2,690 | 1,827 |
| Oct | | 3,190 | 3,842 | 2,875 | 1,984 |
| Sep | 5,133 | 2,668 | 3,463 | 2,514 | 2,377 |





Scope of Practice Questions

| Month | Total 2023 | Total 2022 | Total 2021 | Total 2020 | Total 2019 |
|-------|------------|------------|------------|------------|------------|
| Jan | 141 | 98 | 67 | 90 | 62 |
| Feb | 141 | 76 | 110 | 78 | 62 |
| Mar | 160 | 146 | 92 | 90 | 133 |
| Apr | 106 | 115 | 104 | 74 | 138 |
| May | 143 | 97 | 105 | 95 | 139 |
| June | 64 | 96 | 120 | 96 | 115 |
| Jul | 76 | 86 | 119 | 96 | 66 |
| Aug | 75 | 120 | 55 | 60 | 104 |
| Sep | 90 | 143 | 112 | 78 | 89 |
| Oct | | 113 | 134 | 51 | 111 |
| Nov | | 98 | 119 | 61 | 101 |
| Dec | | 101 | 98 | 63 | 80 |
| Total | 996 | 1,289 | 1,235 | 932 | 1,200 |

Psychiatric Technician Examination Development Session Preparation

| Month | Total 2023 | Total 2022 | Total 2021 | Total 2020 | Total 2019 | | | |
|-------|------------|------------|------------|------------|------------|--|--|--|
| Jan | 16 | 2 | 0 | 10 | 20 | | | |
| Feb | 0 | 1 | 0 | 19 | 10 | | | |
| Mar | 41 | 0 | 0 | 1 | 8 | | | |
| Apr | 14 | 1 | 0 | 2 | 16 | | | |
| May | 1 | 0 | 1 | 2 | 0 | | | |
| June | 2 | 1 | 0 | 0 | 1 | | | |
| Jul | 0 | 0 | 0 | 0 | 9 | | | |
| Aug | 0 | 0 | 0 | 0 | 6 | | | |
| Sep | 0 | 36 | 2 | 0 | 6 | | | |
| Oct | | 26 | 0 | 0 | 12 | | | |
| Nov | | 13 | 0 | 0 | 0 | | | |
| Dec | | 16 | 4 | 0 | 12 | | | |
| Total | 74 | 96 | 7 | 34 | 100 | | | |

Intravenous Therapy/Blood Withdrawal Course

Intravenous Therapy/Blood Withdrawal Approved

Certification and CE Provider Applications

| License Certifications | Issued in Breeze | |
|------------------------|------------------|--|
|------------------------|------------------|--|

| Month | Total 2023 | Total 2022 | Total 2021 | Total 2020 | Total 2019 |
|-------|------------|------------|------------|------------|------------|
| Jan | 33 | 18 | 34 | 22 | 27 |
| Feb | 90 | 18 | 39 | 18 | 10 |
| Mar | 39 | 30 | 24 | 12 | 6 |
| Apr** | 13 | 62 | 8 | 10 | 9 |
| May** | 15 | 28 | 29 | 10 | 5 |
| June | 30 | 16 | 18 | 27 | 5 |
| Jul | 10 | 5 | 8 | 22 | 44 |
| Aug | 26 | 49 | 21 | 19 | 8 |
| Sep | 21 | 21 | 15 | 42 | 21 |
| Oct | | 26 | 30 | 55 | 12 |
| Nov | | 15 | 35 | 39 | 19 |
| Dec | | 22 | 1 | 40 | 25 |
| Total | 277 | 310 | 262 | 316 | 191 |

| Month | Total 2023 | Total 2022 | Total 2021 | Total 2020 | Total 2019 |
|-------|------------|------------|------------|------------|------------|
| Jan | 145 | 248 | 269 | 353 | 362 |
| Feb | 798 | 345 | 297 | 295 | 309 |
| Mar | 866 | 449 | 313 | 375 | 274 |
| Apr | 566 | 404 | 407 | 248 | 370 |
| May | 348 | 221 | 576 | 155 | 254 |
| June | 526 | 239 | 522 | 254 | 335 |
| Jul | 263 | 259 | 334 | 368 | 519 |
| Aug | 275 | 217 | 449 | 380 | 557 |
| Sep | 313 | 195 | 298 | 434 | 185 |
| Oct | | 247 | 351 | 462 | 507 |
| Nov | | 312 | 273 | 313 | 306 |
| Dec | | 570 | 378 | 421 | 574 |
| Total | 4,100 | 3,706 | 4,467 | 4,058 | 4,552 |

*Education Division team assumed responsibility for IV/BW certifications in March 2019

** Amended after 2nd Qtr Board Meeting